## SKYSOL MANUAL ROOFBLIND ORDER FORM



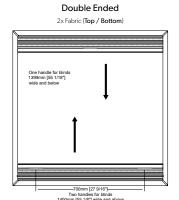
RDER FORM		Project Name _ Project Location	DOMETIC
Customer		Tel	
Address		Mobile	ORDER
	RESET FORM	Email _	QUOTE

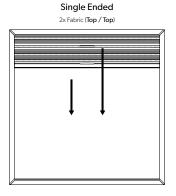
Date

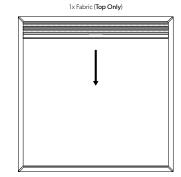
Window Info	Dimension Type	Blind Size	Fal	bric	Version	Straight or Curved	Hardware Colour	Packing	Customised (If Applicable)
Window ID	Blind	Width (X)	Fabric 1	Fabric 2	Double Ended 2x Fabric (Top / Bottom)	Straight	Frame Colour White	Standard Pack Assembled	Customised Yes
NAG: - de l tier	Recess	Min: 600mm Max: 2200mm	(Code From Fabric Collection)	(Code From Fabric Collection)	Single Ended 2x Fabric (Top / Top)	Curved (Enter Radius)	Beige	Flat Pack Assembled	No
Window Location		Drop (Y)			Single Ended 1x Fabric (Top Only)	 Min: 7000mm	Handle Colour		Drawing Required
Quantity		Min: 800mm  Max: 2600mm					Plastic		(Enter Drawing/ Template Reference)
Required							Metal Nickel  Metal Chrome		

## Guildelines

- Manual blinds only
- Suitable for horizontal installations only
- All blinds over 1400mm (55<sup>1/8</sup>") wide will have two handles 700mm (27<sup>9/16</sup>") apart, fixed centrally to the overall width







Single Ended

